**Hertfordshire County Council** 

**Highways Service Term Contract** 

**Defect Management Approach** 

**Assess and Decide Strategy** 

Hertfordshire County Council - Highways Service Term Contract: Assess and Decide Strategy

Project name:	Defect Management Approach (DMA)
Date:	09 November 2023
Release:	Final version
Author:	Chris Moncrieffe
Owner:	Chris Moncrieffe
Client:	HCC – Peter Simpson
Document number:	3.0
Note: This document is dissued	only valid on the day it was approved and
Revision History	
Revision date:	
Previous revision date:	
Summary of changes:	
Changes marked:	

# **Approvals**

This document requires the following approvals. A signed copy should be placed in the project files.

Name: Rob Payne

Signature: R obert P ayne

Title: Service Integration Team Leader

Date of issue: 09 November 2023

Version: 3.0

Distribution

This document has been distributed to:

Name: Peter Simpson

Title: Senior Asset Manager

Signature: Peter Singan

Date of issue: 09 November 2023

Version: 3.0

# Index

Hertfordshire County Council1
Highways Service Term Contract1
Defect Management Approach1
Assess and Decide Strategy1
Approvals3
Index4
1. Overview of Defect Management Approach6
This document is the third of this series.2. Assess and Decide Strategy 7
2.1 Introduction
2.2 Service Budget
2.3 Service Budget Accountabilities10
2.4 Assess and Decide Prioritisation Framework10
2.4.1 Service Budget Management
2.4.2 HCC Priority Rules21
2.4.3 Defect Groups22
2.4.4 Added Service Value22
2.5 Annual Planned Work Programme31

Hertfordshire County Council - Highways Service Term Contract: Asses	s and
Decide Strategy	

Appendix A – Common Defect Class Set		
••		
Appendix B – Reference Documents	39	

## 1. Overview of Defect Management Approach

The approach taken to defect management within the highways service is summarised in Figure 1.

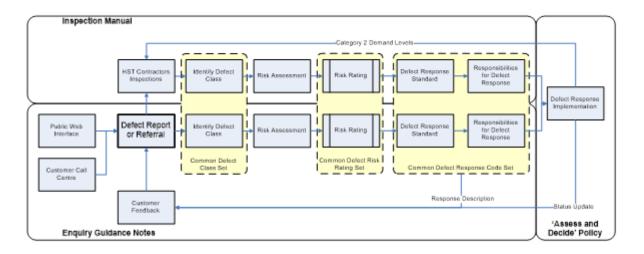


Figure 1: Overview of Defect Management Approach

The HST Contractor will be required to implement the defect management approach through the provisions of the HST contract and in accordance with the Council's policy and guidance. The Council's policy and guidance on the defect management approach is contained within three mutually supporting documents:

- The Inspection Manual sets out the HCC policy and guidance for inspecting the highways and assessing Emergencies, Category 1 and Category 2 defects identified internally by the HST Contractor.
- The Enquiry Guidance Notes sets out guidance for assessing defects (including service requests) reported by the public or stakeholders.
- The 'Assess and Decide' Strategy sets out the HCC policy and guidance for the prioritisation of and commitment to Emergency, Category 1 and Category 2 response work.

The Defect Management Approach will be monitored and kept under regular review by designated responsible officers (HCC's Highways Senior Asset Manager), amended and enhanced on a periodic basis to keep up to date with current best practice and forms part of the programme of continuous improvements to Hertfordshire's Highway Fault Reporting system. These may be subject to periodic internal audit.

This document is the third of this series.

## 2. Assess and Decide Strategy

#### 2.1 Introduction

The demands for Emergency, Category 1 and Category 2 work on the network usually exceed the amount of money that the council can reasonably allocate to the Highways Service. As such, the response to these work demands must be prioritised. Under the service contract arrangements, the HST Contractor is accountable for managing the council's response to Emergencies, Category 1 Defects and Category 2 Defects through three Contractor Directed Services:

- Emergency Service
- Category 1 Defect Remedy Service
- Category 2 Service

When fulfilling these contractual duties, the HST Contractor will do so in accordance with this 'Assess and Decide' strategy.

The Council expects the HST Contractor to keep the effectiveness of this policy under review and to report where any policy requirements act against the efficiency or effectiveness of the service. In such circumstances, the HST Contractor should make recommendations to the Council on how this strategy might be changed or otherwise improved as a continual improvement opportunity.

## 2.2 Service Budget

The Council will provide a single Service Budget for the response to Emergencies, Category 1 Defects and Category 2 Defects. This will be managed as a single combined budget through the Service Budget Accountabilities (section 2.3 below) and in accordance with the Assess and Decide Prioritisation Framework (section 2.4 below).

In managing the response to Emergencies, Category 1 Defects and Category 2 Defects, the HST Contractor will employ the Service Budget in order to:

- Minimise the potential for third party claims on the Council,
- Reduce the demand for emergency interventions,
- Reduce the demand for hazard mitigation interventions,
- Maximise pre-planned and programmed interventions that give long term asset or service value.
- Dynamically manage budget allocations to ensure that responses to Emergencies and Category 1 Defects across the county are adequately resourced,
- Maximise the value for the money invested.
- Maximise the achievement of the wider service objectives.

## 2.3 Service Budget Accountabilities

The following Service Budget Accountabilities are defined in accordance with Clause 2.5.2 – Designated Financial Management Roles of the HST Contract Service Information:

- The HCC Budget Manager will be accountable for setting an annual Service Budget for the response to Emergencies, Category 1 Defects and Category 2 Defects.
- The HCC Budget Holder will be accountable for monitoring and reporting on utilisation of the Service Budget and its operational budget management, as undertaken and reported by the HST Delegated Budget Holder.
- The HST Delegated Budget Holder will be accountable for holding the Service Budget as a Delegated Budget, for delivering the response to Emergencies, Category 1 Defects and Category 2 Defects within the Delegated Budget and for reporting performance of these services to the HCC Budget Holder.

#### 2.4 Assess and Decide Prioritisation Framework

The Service Budget Accountability holders will fulfil their obligations in accordance with the priority rules described in the following Assess & Decide Prioritisation Framework:

**Table 1 Assess and Decide Prioritisation Framework** 

Priority	Action	Objectives	Responsible	Consulted
Level				
1	Set an annual	To allocate budget sufficient to reasonably	HCC Budget	HCC Budget
	Service Budget	meet the needs of Emergency Response	Manager	Holder
		and Category 1 Response that can be		HST Delegated
		reasonably anticipated in the forthcoming		Budget Holder
		year.		<ul> <li>Members</li> </ul>
		To allocate budget to respond to Category		
		2 Defects.		
		To set out HCC Priority Rules that the		
		Council wishes to apply to the HST		
		Contractor's use of the Service Budget in		
		the budget period.		

Priority	Action	Objectives	Responsible	Consulted
Level				
2	Set a county-wide	To reserve a proportion of the Service	HST Delegated	HCC Budget
	Emergency	Budget sufficient to reasonably meet the	Budget Holder	Holder
	Response Sub	needs of all Emergency Response for the		Members
	Budget	whole county.		
		To prioritise the county-wide Emergency		
		Response Sub Budget to time periods		
		reflecting predictable demand profiles.		
		To reflect the HCC Priority Rules.		
3	Set District Sub	To distribute the residual Service Budget	HST Delegated	HCC Budget
	Budgets.	to district areas in accordance with Defect	Budget Holder	Holder
		Demand.		Members
		To reflect the HCC Priority Rules.		

Priority	Action	Objectives	Responsible	Consulted
Level				
4	Set District Category 1 Sub Budgets	<ul> <li>For each district area:</li> <li>To reserve a proportion of the District Sub Budgets sufficient to reasonably meet the</li> </ul>	HST Delegated Budget Holder	HCC Budget     Holder
		needs of all Category 1 Response for the district area.  To reflect the HCC Priority Rules		
5	Set District Category 2 Defect Group Sub Budgets.	<ul> <li>For each district area:</li> <li>To distribute the residual District Sub Budget to category 2 responses by setting percentages for defined <b>Defect Groups</b>.</li> <li>To reflect cross-county asset needs priorities.</li> <li>To reflect the HCC Priority Rules</li> </ul>	HST Delegated Budget Holder	HCC Budget     Holder

Priority	Action	Objectives	Responsible	Consulted
Level				
6	Set district sub	For each district area:	HST Delegated	HCC Budget
	budget profiles	<ul> <li>To prioritise the District Category 1 Sub Budget, / District Category 2 Defect Group Sub Budgets to time periods reflecting predictable demand profiles.</li> <li>To reflect HCC Priority Rules</li> </ul>	Budget Holder	Holder
7	Emergency demand	To commit to Emergency Response demands.	HST Manager	HST Delegated     Budget Holder
8	Category 1 demand	To commit to Category 1 Response demands	HST Manager	HST Delegated     Budget Holder

Priority	Action	Objectives	Responsible	Consulted
Level				
9	Category 2(H)	To prioritise demand by Defect Risk	HST Manager	HST Delegated
	demand.	Rating.		Budget Holder
		Not to commit if Defect is to be remedied		
		by other work planned in Category 4 or 5		
		programmes within a three month period.		
		To commit to Category 2(H) Response		
		demand if District Category 2 Defect		
		Group Sub Budget is available for the		
		relevant Defect Group and time period.		

Priority	Action	Objectives	Responsible	Consulted
Level				
10	Category 2(M)	To prioritise demand by Defect Risk  Reting	HST Manager	HST Delegated  Budget Helder
	demand	<ul> <li>Not to commit if Defect is to be remedied by other work planned in Category 4 or 5 programmes within a six month period.</li> <li>To commit to Category 2(M) Response demand if District Category 2 Defect Group Sub Budget is available for the relevant Defect Group and time period.</li> <li>To prioritise demand by Added Service Value Criteria.</li> </ul>		Budget Holder

Priority	Action	Objectives	Responsible	Consulted
Level				
11	Category 2(L)	To prioritise demand by Defect Risk	HST Manager	HST Delegated
	demand	Rating.		Budget Holder
		Not to commit if Defect is to be remedied		
		by other work planned in Category 4 or 5		
		programmes within a 12 month period.		
		To commit to Category 2(L) Response		
		demand if District Category 2 Defect		
		Group Sub Budget is available for the		
		relevant Defect Group and time period.		
		To prioritise demand by Added Service		
		Value Criteria,		

Hertfordshire County Council - Highways Servi	ce Term Contract: Assess and
Decide Strategy	

The Figure 2 below describes the application of the Assess and Decide Prioritisation Framework as a summary flowchart.

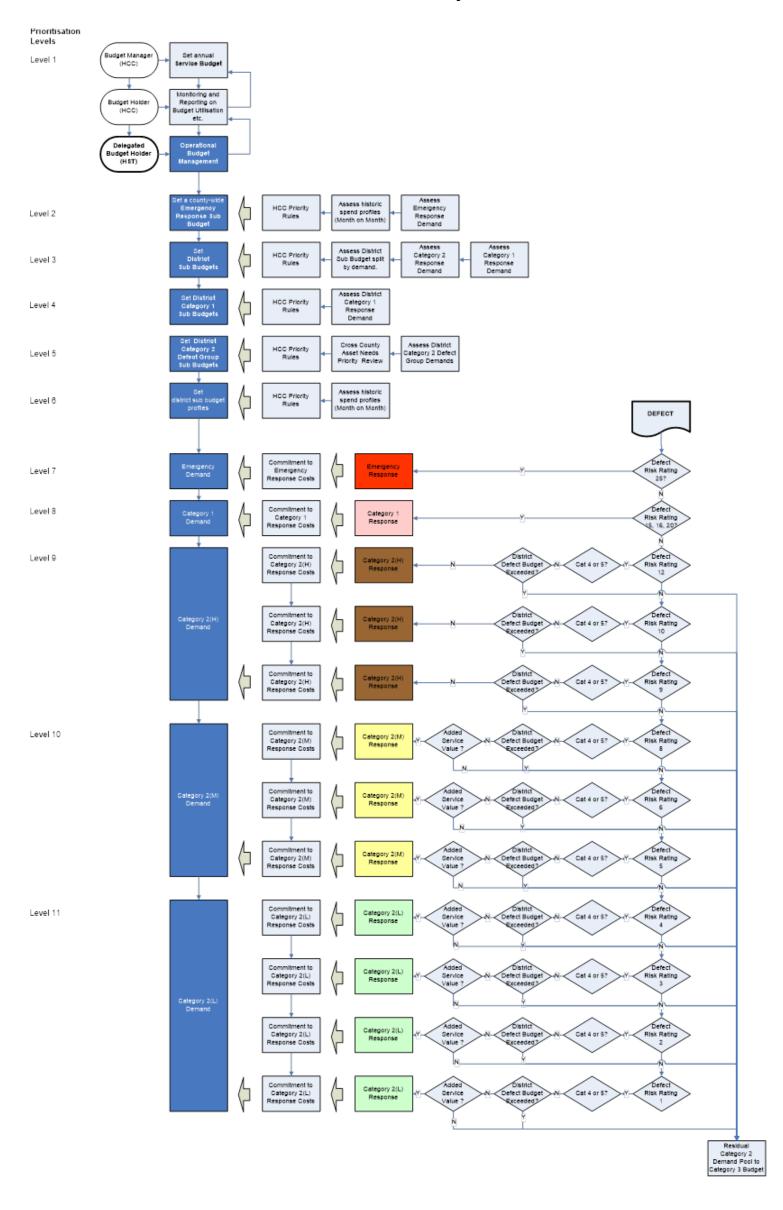


Figure 2: Assess and Decide Prioritisation Framework – Summary Flowchart

#### 2.4.1 Service Budget Management

The Assess and Decide Prioritisation Framework requires the Service Budget to be subdivided as shown in Figure 3. below.

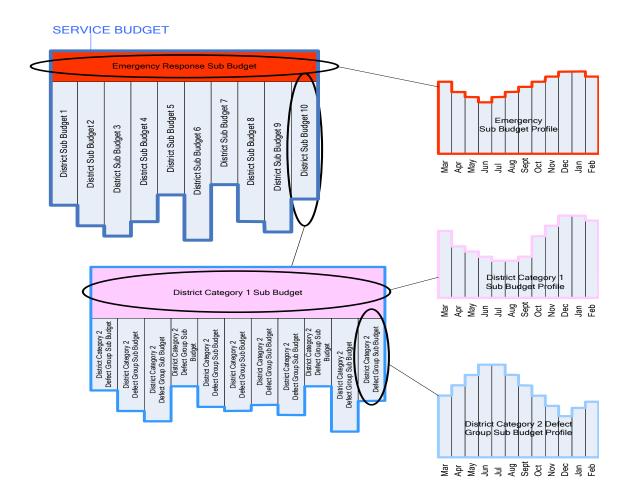


Figure 3: Subdivision of the Service Budget for Emergency, Category 1 and Category 2 Response

The Council will undertake its budget management cycle (as described in Service Information Clause 2.5.4) against the following tiers of monitored budgets:

**Table 2 Budget Monitoring Tier** 

	Tier 1	Tier 2	Tier 3	Tier 4
	Monitoring			
		Monitoring	Monitoring	Monitoring
Monitored	Service	Emergency	Not applicable	Emergency
Budgets	Budget	Response Sub		Response Sub
		Budget		Budget Profile
		District Sub	District	District
		Budgets (note	Category 1	Category 1 Sub
		1)	Sub Budget	Budget Profile
			District	District
			Category 2	Category 2
			Defect Group	Defect Group
			Sub Budgets	Sub Budget
			(note 2)	Profile

Note 1: One for each of the ten district council areas.

Note 2: One for each defined Defect Group.

#### 2.4.2 HCC Priority Rules

The Council may set out HCC Priority Rules that direct prioritisation of the annual Service Budget for response to Emergencies, Category 1 Defects and Category 2 Defects. Where the County sets such rules, the HST Contractor must comply with them when implementing the Assess and Decide Prioritisation Framework.

The HCC Priority Rules may include, but are not limited to, rules relating to:

- The reservation of Service Budget for Emergency Response,
- Relative prioritisation of District Sub Budgets,

- The reservation of District Sub Budgets for Category 1 Response,
- Relative prioritisation of District Category 2 Defect Group Sub Budgets,
- The distribution of sub budget profiles month on month through the year,
- Prioritisation of individual Defect Classes within Defect Groups.
- Budget virement rules.

#### 2.4.3 Defect Groups

The Defect Groups describe the general areas of the Network asset or operation where Defects occur. Each Defect Group comprises a discrete number of Defect Classes. Defect Groups / Defect Classes definitions are common across the Defect Management Approach and are described in Appendix A.

#### 2.4.4 Added Service Value

Prioritisation Levels 10 and 11 (Category 2 (M) Demand and Category 2(L) Demand) allow for *subjective* prioritisation of Defect response to take place take place after the *objective* prioritisation of the defects based on Defect Risk Rating, according to the potential Added Service Value that may be accrued. The aim is to further assist in the best value utilisation of the Service Budgets, allowing differentiation of defect response work that would otherwise be of similar prioritisation when considered by Defect Risk Rating alone.

The HST Contractor will devise and maintain relevant Added Service Value Criteria. These will be subject to the approval of the HCC Budget Holder. The Added Service Value Criteria must reflect the broad HCC service objectives and, as such, they will be subject to change and may evolve with time.

As a starting point for this process of continual improvement, the Added Value Criteria described in Figure 4 below are to be used by the HST Contractor for the initial period of the HST Contract until updated by the HST Contractor (within 6 months of the DMA becoming active).

If the majority of the assessment criteria has been assessed as a 'High' beneficial impact, then this would be given a relative priority of Cat2 (M) Demand.

Figure 4: Added Service Value Criteria – to be used subjectively to further prioritise Category 2 (M) and Category 2 (L) defects

Themes	Assessment Criteria	Beneficial	Beneficial	Beneficial
		Impact?	Impact?	Impact?
		High	Medium	Low
Network safety and	Would the defect condition be likely to degrade to Defect Risk Rating			
performance	>15 within three months?			
Claims Reduction	Likely to reduce the future claims on the authority?			
Contract Critical	Added value for money by bundling up work with other to achieve			
Success Factors	economy of scale?			
Contract Critical	Public Satisfaction enhanced by reducing a source of high levels of			
Success Factors	public concern?			
HCC Corporate	Support economic well-being?			
Themes				
HCC Corporate	Maximise Independent living?			
Themes				
HCC Corporate	Reduce carbon emissions?			
Themes				

Themes	Assessment Criteria	Beneficial	Beneficial	Beneficial
		Impact?	Impact?	Impact?
		High	Medium	Low
HCC Corporate	Ensure safe neighbourhoods?			
Themes				
HCC Corporate	Be a leading council?			
Themes				
Environment	Improved transport choice and access?			
Department /				
Transport				
Management				
Group Outcomes				
Environment	A safe and efficient transport system?			
Department /				
Transport				
Management				
Group Outcomes				

Themes	Assessment Criteria	Beneficial	Beneficial	Beneficial
		Impact?	Impact?	Impact?
		High	Medium	Low
Environment	Improved protection and enhancement of the natural and physical			
Department /	environment?			
Transport				
Management				
Group Outcomes				
Environment	Strong community leadership and effective partnership working?			
Department /				
Transport				
Management				
Group Outcomes				
Environment	Climate change & sustainability?			
Department /				
Transport				
Management				
Group Outcomes				

Themes	Assessment Criteria	Beneficial	Beneficial	Beneficial
		Impact?	Impact?	Impact?
		High	Medium	Low
Environment	A service which continues to listen to communities and customers?			
Department /				
Transport				
Management				
Group Outcomes				
Local Transport	Keep the county moving?			
Plan 3				
Local Transport	Support economic development and dwelling growth?			
Plan 3				
Local Transport	Improve accessibility for all?			
Plan 3				

Themes	Assessment Criteria	Beneficial	Beneficial	Beneficial
		Impact?	Impact?	Impact?
		High	Medium	Low
Local Transport	Achieve behavioural change regards choices of transport mode?			
Plan 3				
Local Transport	Achieve further improvements in the provision of public transport			
	(bus and rail)?			
Plan 3	Improve journey experience for transport users?			
Local Transport	Improve the health of individuals?			
Plan 3	Maintain and enhance the natural, built and historic environment?			
Local Transport	Reduce the impact of noise?			
Plan 3	Improve road safety?			
Local Transport	Reduce crime and fear of crime?			
Plan 3	Reduce greenhouse gas emissions from transport?			
Local Transport	Design new infrastructure and maintenance in the light of threats			
	from changing climate?			

Themes	Assessment Criteria	Beneficial	Beneficial	Beneficial
		Impact?	Impact?	Impact?
		High	Medium	Low
Transport	Identify and apply industry leading good practice to the management			
Asset Management	of all highways assets?			
Principles				
Transport	Consider and manage the safety of the network, now and in the			
Asset Management	future?			
Principles				
Transport	Ensure availability of the network, now and in the future?			
Asset Management	Consider and manage the accessibility of the network, now and in			
	the future?			
Principles	Consider and manage the environmental impact of the network, now			
	and in the future?			

Themes	Assessment Criteria	Beneficial	Beneficial	Beneficial
		Impact?	Impact?	Impact?
		High	Medium	Low
Transport	Maximise the opportunity for investment to maintain and improve the			
	condition of our transport network?			

## 2.5 Annual Planned Work Programme

The HST Contractor will maintain an Annual Planned Work Programme (APWP) that sets out pre-planned work periods for specific types of Category 1 and Category 2 responses. It is expected that the APWP will be developed to integrate with Category 5 work and HCC's Integrated Work Programme (IWP) where the work periods can be reasonably brought together for service efficiency.

The objectives of the Annual Planned Work Programme include (but are not limited to):

- Creating efficiency by reducing defect response overheads and unit costs through the 'bundling' of work,
- Optimising defect response work quality by planning interventions to appropriate annual / seasonal periods,
- Allowing optimum work techniques to be applied to maximise whole life value,
- Reducing network disruption resulting from defect responses by avoiding known seasonal and calendar network usage peaks,
- Optimising value for money by pre planning service resources and procurement,
- Creating greater efficiency in Member and customer communication expenditure.

The Council generally favours the use of an Annual Planned Work
Programme for the delivery of defect responses in preference to the use of
individually planned and scheduled defect responses. However, the HST
Contractor will retain the authority and responsibility for deciding the optimum
procurement / programming approach to be taken for separate defects in
order that the wider service objectives are achieved.

The Council offers the following general guidance on how defect responses might be included into the Annual Planned Work Programme:

Defect	Consider use of	Comment
Category	Planned Work	
	Programme?	
Emergency	Not applicable	Not applicable as this is reactive work
Category 1	Not applicable	Not applicable as this is reactive
Defect		work
(Hazard		
Mitigation)		
Category 1	Yes	If next available planned work
Defect		period falls within required defect
(Permanent		response times.
Remedy)		

Defect	Consider use of	Comment
Category	Planned Work	
	Programme?	
Category 2(H)	Yes	If next available planned work
		period falls within 3 months of
		commitment.
Category 2(M)	Yes	If next available planned work
		period falls within 6 months of
		commitment.
Category 2(L)	Yes	Commitment scheduled to next
		planned work period.

# Appendix A – Common Defect Class Set

Also refer to the Enquiry Guidance Notes which sets out guidance for assessing defects (including service requests) reported by the public or stakeholders

Enquiry Codes	documents	enquiry_subject_name	service_name	
AOF	AOF	Dead Animal Off Road	Animals	Α
AON	AON	Dead animal On Road	Animals	Α
Refer to DBC		Dog or Horse Foul	Animals	Α
Contact Police		Live Animal on Road	Animals	Α
ARI	ARI	Rabbit Infestation on Highway	Animals	Α
BED	BED	Bus Electronic Display Screen Damaged	Bus Shelters And Bus Stops	В
BJP	BJP	Bus Electronic Journey Planner Damaged	Bus Shelters And Bus Stops	В
BPL	BPL	Bus Stop Pole Leaning or Damaged	Bus Shelters And Bus Stops	В
BEW	BEW	Exposed Electrical Wiring	Bus Shelters And Bus Stops	В
BSM	BSM	Bus Stop Sign Missing or Damaged	Bus Shelters And Bus Stops	В
BSL	BSL	Seat or Light Damaged	Bus Shelters And Bus Stops	В
BTT	BTT	Timetable Missing or Damaged	Bus Shelters And Bus Stops	В
BSD	BSD	Shelter Damaged	Bus Shelters And Bus Stops	В
PKD	FNC	Fence/Wall damaged/missing	Guardrails, Fencing, Unlit Bollards and Posts	Р
PED	PED	Ped guardrails damaged/missing	Guardrails, Fencing, Unlit Bollards and Posts	Р
PHR	PHR	Ped handrails damaged/missing	Guardrails, Fencing, Unlit Bollards and Posts	Р
PUB	FUB	Unlit Bollard/Posts Damaged/Missing	Guardrails, Fencing, Unlit Bollards and Posts	Р
DPD	DPD	Property Damaged By Flooding	Flooding And Drainage	D
DCF	DCF	Road flooded	Flooding And Drainage	D
DIT	DIT	Ditch problem	Flooding And Drainage	D
DFL	DFL	Footway flooded	Flooding And Drainage	D
Refer to Cyclical		Blocked gully or drain	Flooding And Drainage	D
Programme				
DSF	SFL	Subway flooded	Flooding And Drainage	D
FSD	FSD	Highway Steps Damaged	Footway, Verges and Embankments	F

FCD	FCD	Manhole/Cover Missing, Broken or Loose	Footway, Verges and Embankments	F
FCS	FCS	Manhole/Cover Sunken	Footway, Verges and Embankments	F
FMD	FMD	Mud on Footway	Footway, Verges and Embankments	F
Removed From EGN				F
FVE	FVE	Verge Encroachment onto Footway	Footway, Verges and Embankments	F
FSU	FSU	Rough/Uneven/Crazing Surface	Footway, Verges and Embankments	F
FVD	FVD	Soft Verge Damaged/overrun	Footway, Verges and Embankments	F
FTP	FTP	Footway Trip Hazard	Footway, Verges and Embankments	F
FLV	FLV	Leaves on Footway	Footway, Verges and Embankments	F
FUE	FUE	Unstable Embankments/Cuttings	Footway, Verges and Embankments	F
Refer to DBC		Damaged Seating	Footway, Verges and Embankments	F
GRA	GRA	Graffiti Problems	Graffiti	G
HBW	HBW	Bridge/Structure Damaged or Unstable	Highway Bridges And Walls	Н
LCK	LCK	Street Light Knocked Down or Leaning	Lighting	L
LCO	LCO	Street Light Out Or Flickering	Lighting	L
LCH	LCH	Street Light Hanging Equipment	Lighting	L
LCW	LCW	Street Light Wiring Exposed	Lighting	L
LCD	LCD	Street Light Door Damaged	Lighting	L
LCB	LCB	Street Light Bulb Damaged or Dirty	Lighting	L
LCV	LCV	Street Light Overgrown By Vegetation	Lighting	L
LCL	LCL	Street Light On During The Day	Lighting	L
LCG	LCG	Street Light Glare	Lighting	L
LSK	LSK	Sign Light Knocked Down	Lighting	L
LSO	LSO	Sign Light Out Or Flickering	Lighting	L
LSH	LSH	Sign Light Hanging Equipment	Lighting	L
LSW	LSW	Sign Light Wiring Exposed	Lighting	L
LSD	LSD	Sign Light Door Damaged	Lighting	L
LSB	LSB	Sign Light Bulb Damaged/dirty	Lighting	L
LSV	LSV	Sign Light Overgrown By Vegetation	Lighting	L
LSL	LSL	Sign Light On During The Day	Lighting	L

LBK	LBK	Belisha Beacon Knocked Down or Leaning	Lighting	L
LBO	LBO	Belisha Beacon Out Or Flickering	Lighting	L
LBW	LBW	Belisha Beacon Wiring Exposed	Lighting	L
LBD	BWL/EXP	Belisha Beacon Globe damaged or dirty	Lighting	L
LLO	LLO	Lit Bollard Out Or Flickering	Lighting	L
LLD	LLD	Lit Bollard Damaged Or Missing	Lighting	L
LLW	LLw	Lit Bollard Wiring Exposed	Lighting	L
LUO	LUO	Subway Light Out Or Flickering	Lighting	L
LUH	LUH	Subway Hanging Equipment	Lighting	L
LUW	LUW	Subway Light Wiring Exposed	Lighting	L
LUD	LUD	Subway Light Damaged or Dirty	Lighting	L
LUL	LUL	Street Light On During The Day	Lighting	L
LXM	LXM	Christmas Lighting Fault or Damage	Lighting	L
Refer to DBC		Litter Bin Full or Damaged	Litter	Not applicable
Refer to DBC		Litter on Footway and Road	Litter	Not applicable
OAV	OAV	Advertising Illegally Placed On Highway	Obstruction and Encroachment	0
OSL	OSL	Spillage, Debris or Shed Load	Obstruction and Encroachment	0
Refer to DBC		Dumped or Abandoned Vehicle on Highway	Obstruction and Encroachment	0
Refer to DBC		Fly Tipping Off Highway	Obstruction and Encroachment	0
OFT	OFT	Fly Tipping On Road	Obstruction and Encroachment	0
Refer to DBC	Refer to DBC	Unlicensed Use of the Highway	Obstruction and Encroachment	0
RWB	RWB	Blockage	Public Rights of Way	R
RWE	RWE	Encroachment	Public Rights of Way	R
RWF	RWF	Flood	Public Rights of Way	R
RWS	RWS	Prow Structure Damage	Public Rights of Way	R
CCD	CCD	Manhole or Drain Cover Missing, Broken or Loose	Road and Cycleway	С
CCS	CCS	Manhole or Drain Cover Sunken	Road and Cycleway	С
CCR	CCR	Crack in surface	Road and Cycleway	С
CMD	CMD	Mud on road/cycleway	Road and Cycleway	С
СРН	СРН	Pothole	Road and Cycleway	С

CRW	CRW	Roadworks Signs/Barriers	Road and Cycleway	С
CSU	RSU	Rough, Uneven Or Crazing Road Surface	Road and Cycleway	С
CSS	CSS	Slippery Surface - Not Leaves, Ice or Snow	Road and Cycleway	С
CFS	CSF	Surface Damage by Fire or Spillage	Road and Cycleway	С
CRM	CRM	Road Markings Missing or Faded	Road and Cycleway	С
CSD	CSD	Studs/cats eyes Missing/damaged	Road and Cycleway	С
CSF	CSF	Safety barrier damaged/missing	Road and Cycleway	С
CKD	CKD	Damaged Or Missing Kerb Edging or Channel	Road and Cycleway	С
STO	STO	Street Name Plate Dirty/Damaged/Missing	Signs And Street Name Plates	S
Refer to DBC		Street name plate damaged, missing, dirty/obscured	Signs And Street Name Plates	S
SKD	SKD	Unlit Sign Knocked Down or Leaning	Signs And Street Name Plates	S
SFS	SFS	Flashing Speed Sign Damage	Signs And Street Name Plates	S
Refer to DBC		Congestion, Speeding, Parking or Noise	Traffic and Parking Issues	М
Refer to DBC		Contravention of parking restriction	Traffic and Parking Issues	М
MHG	HGV	Heavy Goods Vehicle Issues	Traffic and Parking Issues	М
Refer to DBC		Parking Restrictions Query/Requests	Traffic and Parking Issues	М
Refer to DBC		Permits Or Paid Parking	Traffic and Parking Issues	М
TST	TST	Traffic Signal Timing Problem	Traffic Signals, CCTV, Safety Camera and Rising Bollards	Т
TRW	TRW	Temporary Road Works	Traffic Signals, CCTV, Safety Camera and Rising Bollards	Т
TSO	TSO	Traffic Signal Lights Out	Traffic Signals, CCTV, Safety Camera and Rising Bollards	Т
TSD	TSD	Traffic Signals Damaged	Traffic Signals, CCTV, Safety Camera and Rising Bollards	Т
TSV	TSV	Traffic Signals Dirty Or Obscured	Traffic Signals, CCTV, Safety Camera and Rising Bollards	Т
TSW	TSW	Traffic Signals Wiring Exposed	Traffic Signals, CCTV, Safety Camera and Rising Bollards	Т

TRB	Rising Bollard Damage	Traffic Signals, CCTV, Safety Camera and Rising	T
		Bollards	
TVW	CCTV Wiring Exposed	Traffic Signals, CCTV, Safety Camera and Rising	Т
		Bollards	
TCC	CCTV Installation Damage	Traffic Signals, CCTV, Safety Camera and Rising	Т
		Bollards	
SCD	Safety Camera Damaged	Traffic Signals, CCTV, Safety Camera and Rising	Т
		Bollards	
VGC	Vegetation or Grass Cutting	Trees And Vegetation	V
VHO	Hedge Overgrown	Trees And Vegetation	V
VNW	Noxious weeds	Trees And Vegetation	V
VTO	Tree Branches Overhanging	Trees And Vegetation	V
VDD	Dead, Diseased or Dying	Trees And Vegetation	V
VTF	Tree or branch fallen	Trees And Vegetation	V
VRE	Tree Or Root Encroachment into Adjacent Property	Trees And Vegetation	V
VWG	Weed Growth On Footway	Trees And Vegetation	V
NRSW	Overhead wires/poles damaged or unstable	Utilities	U
	Ice And Snow On Road or Footway	Winter Maintenance	W
WSB	Salt bin missing/damaged	Winter Maintenance	W
	TVW  TCC  SCD  VGC  VHO  VNW  VTO  VDD  VTF  VRE  VWG  NRSW	TVW  CCTV Wiring Exposed  TCC  CCTV Installation Damage  SCD  Safety Camera Damaged  VGC  Vegetation or Grass Cutting  VHO  Hedge Overgrown  VNW  Noxious weeds  VTO  Tree Branches Overhanging  VDD  Dead, Diseased or Dying  VTF  Tree or branch fallen  VRE  Tree Or Root Encroachment into Adjacent Property  VWG  Weed Growth On Footway  NRSW  Overhead wires/poles damaged or unstable  Ice And Snow On Road or Footway	Bollards  TVW  CCTV Wiring Exposed  Traffic Signals, CCTV, Safety Camera and Rising Bollards  TCC  CCTV Installation Damage  Traffic Signals, CCTV, Safety Camera and Rising Bollards  SCD  Safety Camera Damaged  Traffic Signals, CCTV, Safety Camera and Rising Bollards  VGC  Vegetation or Grass Cutting  Trees And Vegetation  VHO  Hedge Overgrown  Trees And Vegetation  VTO  Tree Branches Overhanging  Trees And Vegetation  VTD  Dead, Diseased or Dying  Trees And Vegetation  VTF  Tree or branch fallen  Trees And Vegetation  Trees And Vegetation  VRE  Tree Or Root Encroachment into Adjacent Property  VWG  Weed Growth On Footway  Trees And Vegetation  VRE  Tree Or Root Encroachment into Adjacent Property  Trees And Vegetation  VWG  Weed Growth On Footway  Trees And Vegetation  VWG  Weed Growth On Footway  Vinter Maintenance

## **Appendix B – Reference Documents**

- Highway Tree Strategy and Guidance Document
- Defect Management Approach Enquiry Guidance Notes
- Defect Management Approach Safety Inspection Manual
- Local Transport Plan (including the Footway Strategy)
- Transport Asset Management Plan (including the Annual Performance Report)
- Highways Signage Guidance
- Core Services Service Plan
- Environmental Management Guidance Document (including the Agency Agreements with the District and Borough Councils)
- Active Travel Strategy (Walking & Cycling)
- Flood and Water Management Strategy (including Land Drainage and Enforcement)
- Annual Planned Work Programme