# WASHING YOUR NAPPIES

\*Newborn poo can be washed until they start eating solids

## CHANGE

PUT ANY POO\* IN THE TOILET, OR IF USING PAPER LINERS, IT CAN GO IN THE BIN. NOT WASH DAY? RINSE NAPPIES BY HAND IF YOU WANT

## LOAD

PUT YOUR NAPPIES IN THE MACHINE. CHECK ALL VELCRO TABS ARE CLOSED AND ONLY FILL THE MACHINE 3/4 FULL.

#### USE

ONCE DRY, YOU CAN
STUFF YOUR NAPPIES, PUT
THEM AWAY AND GET
READY TO USE THEM ALL
OVER AGAIN:)

#### RINSE

RUN A COLD RINSE

CYCLE WITH NO

DETERGENT. THIS

REMOVES SOLIDS AND

URINE AND HELPS

PREVENT STAINING

## DRY

CHOOSE LINE DRYING WHERE POSSIBLY, INDOORS OR OUT.
YOUR NAPPIES CAN BE
TUMBLE DRIED ON LOW, BUT
IT WILL REDUCE THEIR
LIFESPAN. AVOID PLACING
ON DIRECT HEAT

## WASH

THIS IS YOUR MAIN WASH.

ADD (POWDER) DETERGENT

AND RUN ON YOUR

MACHINE'S LONGEST

COTTON CYCLE, FOLLOWING

MANUFACTURERS

GUIDELINES FOR

TEMPERATURE

(USUALLY 40 DEGREES)

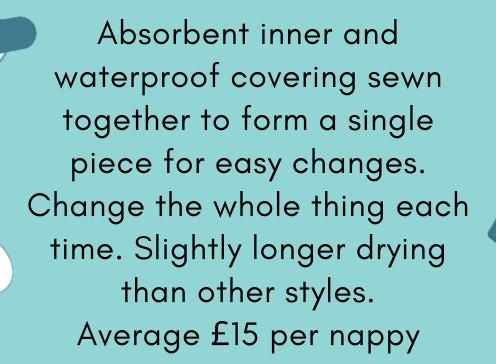
#### **Top Tips:**

- Follow manufacturer's care guidelines and temperatures for washing
- Use the 'extra water' function for the main wash, if your machine has this
- Use a non-bio powder. Liquid detergents can leave residues on fibres
- Do not use fabric conditioner!
- Run a maintenance cycle once a month
- Wash nappies and reusable wipes together to help save water

## TYPES OF NAPPY

Trying a mix of all types lets you work out which best suit your needs, and your baby's body shape.

#### All-In-One





#### All-In-Two

Absorbent inners are seperate to the Waterproof covering, but can 'pop' together into a single piece for changing. the Cover can be reused by replacing the inner once wet. Fast drying and economical.

Average £15 per nappy



Absorbent inserts/ pads are 'stuffed' into a pocket between the waterproof cover and a lining layer (often fleece). single piece for easy changes, but requires some preparation after washing.

Quick drying and easy to customise absorbency.

Average £15 per nappy



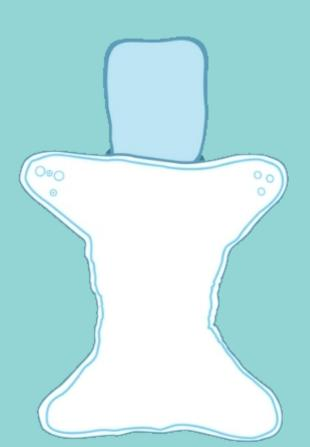
## Two Part Nappies

Separate inner nappy (either 'fitted' or 'flat' (e.g. a trifold or terry towel) is placed within a separate waterproof cover. Both layers are needed to complete the nappy.

Cover can be reused once inner is wet. Bulky option and often slowerdrying but economic and very absorbent so fabulous at night-time.

Average £2 flat nappies £11 fitted inners £10 waterproof wraps

Many people use a mix of disposables and reusables to reduce their carbon footprint.




# REUSABLE NAPPIES

HERE'S WHAT
YOU NEED
TO GET
STARTED:

Reusable nappies can be used again and again by washing after use.

They contain an absorbent inner layer, a waterproof outer layer and an optional biodegradable or washable liner.

With modern designs and simple poppers or velcro they are easy to use, wash & dry.



20-24 nappiesinc. a mix of the4 main types



Liners (disposable and/or washable)



Cloth wipes



Wipes are great for hands & faces as well as bottoms!

Easy to use and wash

Great value for money

No harsh chemicals

No more wipes to landfill

Absorbent boosters



Lidded bucket and/or wetbag

